



Respiratory and cough hygiene in healthcare settings

Reviewed: May 2025 Next review: May 2026

Version 8



The purpose of this booklet is to provide you with information about respiratory cough hygiene and simple ways to stop infection spreading.

Respiratory and cough hygiene

Respiratory and cough hygiene is designed to minimise the risk of cross-transmission of respiratory illness (pathogens):

- Cover the nose and mouth with a disposable tissue when sneezing, coughing, wiping and blowing the nose.
- Dispose of all used tissues promptly into a waste bin.
- Wash hands with non-antimicrobial liquid soap and warm water or hand rub after coughing, sneezing, using tissues, or after contact with respiratory secretions or objects contaminated by these secretions.
- Hand wipes **should not** be used by staff in the hospital/care setting for hand hygiene unless there is no running water available. Staff may use hand wipes followed by hand rub and should wash their hands at the first available opportunity.
- Keep contaminated hands away from the eyes, nose and mouth

Staff should promote respiratory and cough hygiene helping those (e.g. elderly, children) who need assistance with this, e.g. providing patients with tissues, plastic bags for used tissues and hand hygiene facilities as necessary.

How do I clean my hands?

Even when hands appear clean the germs will still be there and this is why performing hand hygiene correctly is so important. To perform hand hygiene effectively you need warm water, soap, and disposable paper towels.

- All the surfaces of both hands should be covered with the product.
- Remember to pay special attention to the finger tips, thumbs and between the fingers as these areas are frequently missed.
- Rinse your hands well under clean running water and then dry thoroughly using a clean paper towel.

Healthcare workers

You should expect all healthcare workers to wash their hands with soap and water or use a hand rub prior to entering your room or providing care for you and/or others. If healthcare staff fail to perform hand hygiene, do not be afraid to ask them to do so.

Hand hygiene technique







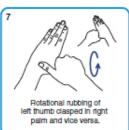
If using hand rub, rub hands and wrists for at least 20-30 seconds.

If using soap and water, the procedure should take 1 minute, and hands should be dried thoroughly.



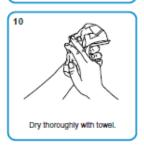






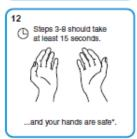






ve World Health Organization





All of our publications are available in different languages, larger print, braille (English only), audio tape or another format of your choice.

我們所有的印刷品均有不同語言版本、大字體版本、盲文(僅有英文)、錄音 帶版本或你想要的另外形式供選擇。

كافة مطبوعاتنا مناحة بلغات مختلفة و بالأحرف الطباعية الكبيرة و بطريقة بريل الخاصة بالمكفوفين (باللغة الإنكليزية فقط) و على شريط كاسيت سمعى أو بصيغة بديلة حسب خيارك.

Tha gach sgrìobhainn againn rim faotainn ann an diofar chànanan, clò nas motha, Braille (Beurla a-mhàin), teip claistinn no riochd eile a tha sibh airson a thaghadh.

हमारे सब प्रकाशन अनेक भाषाओं, बड़े अक्षरों की छपाई, ब्रेल (केवल अंग्रेज़ी), सुनने वाली कसेट या आपकी पसंदनुसार किसी अन्य फ़ॉरमेट (आस्प) में भी उपलब्ध हैं।

我们所有的印刷品均有不同语言版本、大字体版本、盲文(仅有英文)、录音 带版本或你想要的另外形式供选择。

ਸਾਡੇ ਸਾਰੇ ਪਰਚੇ ਅਤੇ ਕਿਤਾਬਚੇ ਵਗ਼ੈਰਾ ਵੱਖ ਵੱਖ ਭਾਸ਼ਾਵਾਂ ਵਿਚ, ਵੱਡੇ ਅੱਖਰਾਂ ਅਤੇ ਬੇਲ (ਸਿਰਫ਼ ਅੰਗਰੇਜ਼ੀ) ਵਿਚ, ਆੱਡੀਓ ਟੇਪ 'ਤੇ ਜਾਂ ਤੁਹਾਡੀ ਮਰਜ਼ੀ ਅਨੁਸਾਰ ਕਿਸੇ ਹੋਰ ਰੂਪ ਵਿਚ ਵੀ ਮਿਲ ਸਕਦੇ ਹਨ।

ہاری تمام مطبوعات مختلف زبانوں، بڑے حروف کی چھیائی، بریل (صرف اگریزی)، سنے والی کسٹ یا آپ کی پیند کے مطابق کسی دیگر صورت (فارمیٹ) میں بھی دستیاب ہیں۔





潘: 0141 951 5513